



VOLLEYBALL

Pre-Season Webinar

July 19, 2023

Today's Agenda

- Welcome/Introductions
- Reminders
- Athlete Performance Training
- 2023 Sectional & State Events
- Training
- Rule Updates Powerlifting
- Questions





SEASONS AT A GLANCE







	SPRING	FALL	WINTER
Coach Site Registration	Nov. 1 - Dec. 1	April 1 - May 1	August 1 - Sept. 1
Athlete, Unified Partner, Volunteer Signup	Dec. 15 - Jan. 15	May 15 - June 15	Sept. 15 - Oct. 15
Season Length	March - June	August - November	December - March
Sports Offered	Athletics (Track & Field), Basketball, Equestrian, Golf, Gymnastics, Softball, Swimming, Tennis	Bocce, Bowling, Flag Football, Long Distance Running/Walking, Powerlifting, Soccer, Volleyball	Alpine Skiing, Bowling, Figure Skating, Floor Hockey, Snowboard, Snowshoe, Speed Skating

Access Sign Ups on the

• SOPA website:

https://specialolympicspa.org/get-involved/sports-sign-ups





PRE-SEASON REMINDERS

Sports Season Prep



Important Fall Dates:

- Fall Season Calendar: <u>Central</u>, <u>East</u>, <u>West</u>
 - Since due dates are different for each Sectional, there is one calendar per section of the state.
- **REGISTRATION RESPONSIBILITIES**: Who does what and when??
- Eligibility Deadline: August 25
- Season Dates: August November

Air Quality – For Outside Training Olympics Pennsylvania



If air quality levels are in an Unhealthy Zone (151) or above, no outdoor activities should occur (social or active); as indicated within the documents these activities should be rescheduled or moved indoors.

You can monitor Air Quality levels at https://www.airnow.gov/ enter your location and the current status will be provided.

You can use this Air Quality Guide document as an overall reference.



Athlete Requirements: Medical on file WITH signature + expiration dates

- Local Programs: Athlete Medical under Certifications
- Regions: Athlete Registration Form & Health History under Certifications
- Valid for 3 years.
- Save attachments under "Attachments" within a person's profile vs. anywhere else in the profile.

Class A Volunteer Requirements: Class A Trainings + Background Check on file

- Background Results under Background Checks, Valid for 5 years.
- General Orientation under Training, Valid for life.
- Protective Behaviors, under Training, Valid for 3 years.
- Concussion Training, under Training, Valid for 3 years.

UCS: PIAA Medical



A Unified Champion School athlete or Unified Partner may participate in a local program with their PIAA Medical. The participant must request a copy of the medical from their school.

The PIAA physical exam must be inputted into Vsys as an "athlete medical" and the medical form must be uploaded as an attachment.

The PIAA physical exam form is good for one year from the Dr's Signature date. If the date is 3/22/22 the exam expires on 3/22/23.

Attendance Tracker Updates



Age Calculator (Team Grouping) 6/15/2023

Eligibility Tab: Deadline identified 8/25/2023

- Athlete Medical
- Volunteer: Background Check, Gen Orientation, Protective Behavior, Concussion Protocol

Sport Specific Rosters:

- To better identify Teams and allow for storing scores/assessments
- Team Age groups

Missing volunteer/athlete

- If No, ask to complete Sport Sign-up Form
- If Yes, contact RSD

QUESTIONS?

CONTACT YOUR REGIONAL SPORT DIRECTOR

Attendance Trackers



Coach will receive tracker when they submit Site Registration Form

Site Attendance Tracker has 3 tabs: Directions, Attendance, Eligibility

- Tab 1: Directions: How to complete the form
- Tab 2 Attendance:
 - Lists all participants that have signed up
 - Includes phone, email, DOB and age
 - Attendance should be tracked after each practice
 - Interest in attending Sectionals & State Games will be used to advance for competitions
 - Data will be used to collect training numbers and ultimately future allocations

Attendance Trackers



Tab 3: Eligibility – If participant is NOT eligible...they cannot participate

- Athletes: Must have current medical
- Volunteer: General Orientation, Concussion Protocol, Protective Behaviors, 18 and over current background check
- Highlighted RED out of date
- Highlighted YELLOW will expire prior to state competition
 - Updated weekly by SOPA
 - IMPORTANT: Fall deadline August 25, 2023

Tab 4: Competition – sport specific

- Tracker for athlete attendance, registration times for competitions
- Allows you to track everything in once place ability to copy and paste from here into event Google registration forms

Tab 5: Competition – Player Competency Team Rating Form

• Allows you to enter your Team Rating forms that are used for competition

SAMPLE TRACKER

Unified Partners Eligibility



NEW in 2023 – Unified Sports Partners do not need an athlete medicals.

- All Partners Must have a VSys database record
- Ages 16 and up must have General Orientation and Protective Behaviors Training
- Ages 18 and up Must have General Orientation, Protective Behaviors and a Background check.

Athlete & Volunteer Eligibility



- The ELIGIBILITY tab on each of your attendance trackers are updated on a weekly basis by your Regional Sports Director. PLEASE encourage and assist your athletes and volunteers in meeting our eligibility requirements.
- The deadline to make sure athletes and volunteers meet eligibility requirements for the Fall is <u>August 25th</u>
- In the roster, if you see RED highlight, that person is not in compliance with eligibility requirements to participate and should NOT be training.
- In the roster, if they are yellow highlight, they will expire during the season in advance of state games and will not be eligible unless they update the identified requirement.

Team Sport Age Groups



Team Sport Age Groups will be effective starting with the Fall 2023 season.

SOPA sponsored Team Sports include:

- Fall Season: soccer, flag football, volleyball
- Winter Season: floor hockey;
- Spring Season: softball, basketball

<u>Team Sport Age Group Resource</u> outlines the guidelines.

- This document includes links to two supporting documents: Why Age Groups are Important and Exemption Process.
- Please review all documents for a full understanding of the age groups and how to submit exemptions. This <u>video</u> will explain these documents and how to submit exemption in more detail.

If you have questions, please contact your Regional Sport Director or Michelle Boone (mboone@specialolympicspa.org).





MUST attend Sectional event to be considered for Fall Fest.

Games Advancement slots per Sectional will be dependent on total number of slots at Summer Games and % of interest in advancing from each Sectional

Qualifiers



Fall

- LDR-W
- Powerlifting
- Bocce
- Soccer: 5v5, 7v7, skills
- Volleyball: Team and skills
- Flag Football Team and skills



- **Allocation Process**
- Allocations will be placed on the SOPA Website under Games & Competition then State & Sectional Events
- **State & Sectional Events**

Allocations



- Fall Allocations can be found on the SOPA Website, State Games tab
 - SOPA State Games Paperwork Webpage
- As always, please remember that you can request additional allocations through the LOI process.
- Previous Lunch & Learn about the allocation process. This riveting presentation can be found here: <u>Allocation</u>
 <u>L&L</u>





ATHLETE PERFORMANCE TRAINING



Athlete Performance Training

Coaches Introduction





What is Athlete Performance Training (APT)?



Designed to elevate the fitness levels of athletes and improve their sports outcomes, Athlete Performance Training consists of a combination of coachfacilitated sports practices and at-home fitness programs.



During practices, coaches will apply an approach that includes education, exertion and evaluation.

- Education: Time is taken during each sports practice to discuss physical activity, nutrition, and hydration as a team.
- •Exertion: A practice plan is followed that engages athletes in physical activity throughout the entire practice.
- •Evaluation: Athletes' health and fitness metrics are collected at the start and end of the season.



At home, athletes and their families/caregivers are provided a fitness program to complement the in-person practices.



Key Aspects of APT:



- A minimum of 8 weeks of training are required to fully complete APT.
- Any size team and any sport can participate.
- No paperwork is required by coaches. Health metrics of athletes are collected; however, they are recorded electronically on a Google sheet provided to you by SOPA.
- Health metrics: Height, weight and blood pressure can be collected from athlete's previous doctor visits.
- Fitness metrics: Determined by coaches setting up a modified Coopers
 Test for athletes to complete at the start and end of training.





Registering for APT:



- Coaches interested should visit the Online Portal to complete the necessary online training.
- The training can be found under the "Training Schools, Webinar and More"
 tab, labeled as "Athlete Performance Training." You will only be able to access
 the training if you've taken your other required trainings (Concussion Training,
 General Orientation and Protective Behaviors).
- You will need to complete a short quiz after the training
- Once video and quiz are completed you will be directed to the registration form to sign up your team and request materials
- You will be contacted by SOPA, after with additional information regarding mailings of materials as well as a link to the Athlete Performance Training Tracking.



To find more information on APT visit the SOPA website under **More Than Sports**





Why Participate in APT?

- Athletes are at greater risk for being obese, suffering from long term health conditions, and dying 20 years younger.
- Incorporate APT and provide tools for athletes to make changes to their health and fitness and lower their risk of these health disparities.
- APT will become the standard in trainings





Coaches Training and Progression Plan

By implementing Athlete Performance Training for a minimum of 8 weeks during training AND completing the "Athlete Performance Training Tracking" at the start and end of the season, you are eligible for the **Bronze Level** specifically the Athlete Performance Training component of the Coaches Training and Progression Plan.

Questions?
Contact Healthy Communities
Coordinator, Charla Stein

cstein@specialolymipcspa.org

610-630-9450 ext. 254







COMPETITION

Fall Sectionals

Western Fall Sectional:

- Slippery Rock University
- September 24

Central Fall Sectional:

- Juniata College
- October 1

Eastern Fall Sectional

- **DeSales University**
- October 1







Fall Fest: Nov. 3 -5



Villanova University

Important Dates:

○ Reg Info: Will be out by 9/8

○ LOI: Due 9/28

Final Allocations: 9/29

○ Rosters: Due 10/2

Google links sent: 10/5

• Registration: Due 10/12

○ Scratch/Activation: Due 10/26







TRAINING

Be Prepared for the Season!



- Get everyone eligible
- Understand and be aware of Air Quality levels
- Keep a pulse on illness/disease outbreaks within your community – remind athletes not to attend training if they are sick and to practice healthy habits and good hygiene.
- Know your facilities Emergency Action Plan and Evacuation route
- •Updated yourself on sport rules and work with assistant coaches on a seasonal plan identify who will manage each task during practice. Recruit additional assistance if needed.

Job Description and Levels of Responsibility



HEAD COACH:

- Certified in the sport
- Supervises all coaches and athletes
- Responsible for equipment, transportation, and lodging
- Develops practice plans and assigns duties to Assistant Coaches
- Check athlete medical and volunteer Class A
- Completes all required paperwork (competition, training numbers)

ASSISTANT COACH:

- Assist head coach/help supervise athletes (1:4)
- Performs duties assigned by head coach
- Assist in evaluating training
- Arrives on time for practice/stays throughout practice
- Assists with uniforms, collection of medicals and taking attendance

Full position descriptions for both head and assistant coaches can be found here: **SOPA Website on the Resources/Training**

https://specialolympicspa.org/resources

Athlete as Coach



Do you have an athlete who would like to be a coach?

- SOPA will host seasonal training webinars to review the responsibilities and steps for any athletes who would like to be part of our Athletes as Coaches Program.
- The Fall training was held on July 11th.
- If you do have an athlete and you don't want to wait for the Winter Webinar –
 Here is the recording of the Fall Webinar https://www.facebook.com/specialolympicspa/videos/1327389408157502?idorvanity=128859894386473
- Athlete as Coch Request form to be completed by athletes who wish to apply to be trained as a

coach: https://drive.google.com/file/d/1WZC14Ssl1IsilbBO_93WDmsaQq9-wmK3/view

Coaching Requirements



As of January 2021, Coach requirements for training and competition:

- Team Sports:
 - Must have at least one (1) certified coach per team
- Individual Sports and Team Individual Skills:
 - Must have at least one (1) certified coach per 25 athletes

Continuing Education Update



Protective Behavior and Concussion Training has been removed from the list of approved courses for Continuing Education and from the Continuing Education Request form.

Effective February 1, 2023, these two courses will not be accepted for continuing education

There are plenty of Continuing Education options available on the <u>SOPA website</u>.



Expired Sport Certifications



- If your sport certification expired between 2020 and 2022 you have until December of 2023 to complete your continuing education course to update your certifications.
- As noted above Protective Behaviors and Concussion training will not be accepted as of February 1, 2023.
- This extension expires on December 31, 2023.
- On January 1, 2024, you will need to retake the Sport that has not been updated.

Webinar Series





- Every other month (Feb, Apr, June, Aug, Oct, Dec)
- Lunch & Learn will be RECORDED and posted to SOPA website, on toolbar - Volunteer Resources, Trainings
- Entire listing and registrations links can also be found here: https://specialolympicspa.org/lunch-learn-webinar-series
- Several qualify as continuing education

NEXT Lunch & Learn

August 9, 2023 – How To: Build Flexibility!

August Lunch & Learn Registration

Coaching Progression



Certified Coach

Class A volunteer with at least 1 sport certification



Bronze

 Adds: Athlete Performance Training activation, personal best performance goals, Coaching Special Olympics Athletes course



Silver

 Adds: Athlete goal setting, training minimum of 10 weeks, Principles of Coaching course, Coaching Unified Sports



Gold

 Adds: advanced sport skills course, training at least twice a week for minimum of 10 weeks, develop year-round training/wellness plan for athletes

Improving Communication



Closed Facebook Group for Coaches:

- 100% Optional
- Direct connection to coaches
- Share Competition Information/Reminders
- Share Training/Coaching Tips
- Encourage sharing of best practices between coaches
- Q&A
- Coach Page



Which SOPA local program to you coach for?

What sport/sports do you coach?





VOLLEYBALL

Sport Management Team



Technical Director Volleyball: Maryellen Brown

Email: snickersbrown5@gmail.com


John Klenzing
Taraz Crowley



Volleyball Rules Book



Volleyball Sport Rules



SOPA Website - Sports Offered Page



Links to all the sport pages Sports Offered

2023 Volleyball Preseason Coaches Meeting

Wednesday, July 19, 2023 @ 07:00 PM

Register in advance for this meeting: Volleyball Preseason Coaches

Meeting


Coaching Resources

- Volleyball Team Competency Rating Form
- Volleyball Resources rules, coaching guides, fact sheets, etc.
- Everybody Plays
- Volleyball Game 1 & 2 Scoresheet
- Volleyball Prelims Scoresheet
- Volleyball Starting Lineup Sheet
- Volleyball Team Lineup Card
- Volleyball Individual Skills Finals
- Volleyball Individual Skills Card

Coaching Guide

Special Olympics
Pennsylvania

Volleyball Coaching Guide




Warm-ups and Cool Downs



Warm-Up and Cool-Down Videos

Cool Down Guide



Attire




- Jersey
 - Numbered 1-99
 - Numbers on back and chest
- Shorts must match jersey
- Socks should match the uniform
- Sneakers
- Knee Pads Recommended
- Arm sleeves If warn, NO padding
 - Color must match uniform or they can be either black or white.
- No Gloves may be worn.

Events Offered



- Individual Skills
- Unified Sports Player Development
- Team



Individual Skills



- Overhead Passing
- Serving
 - No modified serve line is used
- Passing (Forearm Passing)
- Athletes must be dressed like your team members
- Individual skills athlete may not sit on the team bench.





- 1. Height of the Net Male and Mixed Gender competition: 2.43 meters (7 ft, 11 5/8 in)
- 2. Service Line The service line may be moved closer to the net, but no closer than 4.5 meters (14 ft, 9 in).
- 3. Time outs Each team may call two per set (game)
- 4. Rally Scoring method which means that each time a ball is put in play a point is awarded.
- 5. A match can consist of 3 sets (games). Best of 3 wins the match.

Bench Coaching



- A coach is permitted to get up from the bench and move around if the coach is not affecting the progress of the game.
- Coaching from behind the end line or the sideline opposite the bench is prohibited.
- A coach is permitted to assist the athlete to move in position for substitutions.
- A coach is permitted to make a request for substitution.
- This request will be recognized by the referee even if the player has not yet entered the substitution zone.

Everybody Plays



Everybody Plays

Article 1.03F of the Special Olympics General Rules States:

- Special Olympics celebrates and strives to promote the spirit of sportsmonship and a love of
 participation in sports for its own sake. To that end, Special Olympics aims to provide every
 athlete with an apportunity to participate in training and competition events which challenge
 that athlete to his or her fullest potential, regardless of the athlete's lovel of ability. Special
 Olympics therefore requires that Special Olympics Games and Tournaments offer sports and
 events which are appropriate for athletes of all levels of ability, and in the case of team
 sports, provide every athlete with an apportunity to play in every game.
- Special Olympics Pennsylvania supports Article 1.03F as the guiding principle for participation of athletes registered as members of a team for competition at any SOPA Sectional or State Competition. As such, each athlete on a team roster must be given an opportunity to play in every game for which their team is scheduled. Special Olympics Pennsylvania will not dictate the amount of time that each athlete must play during a game, but the goal is to provide a meaningful competition experience for every athlete on every team.
- The only exceptions to this requirement will be in cases of illness or injury, where an athlete
 is not physically able to play, or behavioral issues, where a coach chooses not to play an
 athlete in order to address inappropriate behaviors. In situations where an athlete will not
 be playing due to illness or injury or behavior issues, the athlete shall not dress in their
 competition uniform for the game and if appropriate supervision is available, will not be
 seated on the bench with the team for that game.
- If the illness or injury or the behavior issue is such that an incident report or misconduct report is completed this report should be provided to the programs HOD who should then forward to the Program Manager and if appropriate, a representative of the Games Organizing Committee (GOC) or a SOPA staff person. The coach should also be prepared to provide an explanation to the GOC or SOPA staff, if requested, as to the reason why an athlete is not dressed and playing in a particular game. As a reminder, athletes who do not participate in preliminary games may not participate in pool play or medal round games.

At Events:

- Teams must complete lineup cards, with numbers & names.
- · Bottom of the card those who are not playing and why
- · Scorekeeper will check the players as they enter the game
- Code of conduct will be filed on the coach if all players are not played

 Everyone on the roster must play in each game and pre-limes





Team Assessment

Please enter the player's initials in the boxes below the point value that most closely matches their skill competency.



	Level 1						- Novice				evel 2 - Intermedia				ia	Level 3 - a					Advanced					
ayer Competency Point Valu			1					2				3					4				\Box	5				
	Serving	Difficulty contacting ball/controlling ball direction; has to serve underhand legally to get ball over net						Legally serves underhand to consistently get ball over net; better ball control direction; may attempt overhand serve					Frequently serves legally underhand with ball control/direction; capable of overhand serve with some ball control/contact					direction; some speed on					Consistently serves overhand with ball control and into designated areas of the court; can vary speed of serve			
- Serving, Passing, Hitting			\Box			_	+	\vdash	\vdash	\vdash		\vdash					+				4	\dashv			\dashv	
	Passing/Setting	tear	forea mmate ntrol d	pass ten u	nable t of pass	؞ٳ؞	Only completes passes that come directly to him/her; infrequently controls direction of pass; attempts to set teammates					Frequently completes passes received in general area of his/her position with moderate control; occasionally sets teammates and understands rotations					Chooses best pass (overhead/set/forearm) for the situation; regularly completes passes with good directional control; good understanding of rotations				n) irly th ol;	Completes passes accurately with excellent controlldirection; capable of controlling offense with passing/setting; thorough understanding of rotations				
Player Competency	Attacking/Hitting	un the	conte: e net; l nen it c	sted hits l	í atta ball o	kes an ck ove over nel rectly a	r to : π t av	o him noves vay; b	dher; s to a asic	; occa a set 1 under	when set asionally I-2 steps rstanding nciples	with some					: ir c s rar	Regularly hits ball over net into opposite court with control/direction; good range to move to set balls; capable of attacking the ball downward					Consistently hits ball over net into opposite court with control/direction; demonstrates ability to jump and attack the ball downward; excellent range			





- The purpose is for athletes to acquire the skills, understanding and confidence to independently play a team sport.
- Unified partners act as mentor coaches on the court with verbal, visual and physical cues as well as encouragement during practices and competitions.
- Athletes improve their skills and knowledge through the on-court coaching/mentor support provided by the Unified partners.
- During competition, athletes play and Unified partners coach and facilitate play on successful Player Development teams.
- Player Development is recommended for advanced Individual Skills player and if your team is in the bottom division at sectionals and states.
- Player Development teams will be required to submit the new Team Assessment as well as the old team assessment. Teams will be sent these forms.

Player Development Team Members

Team Min and Max

- Minimum: 5 athletes and 3 Unified partner/coach
- Maximum: 6 athletes and 4 Unified Partner Coach

Starting line-up

- 4 Athletes
- 2 Unified Partner/Coach







A Unified partner MAY NOT do the following:

- Serve
- Block
- If the ball goes over the net, it is a side-out
- Favor one athlete

Unified partners CAN:

- Set, Bump
- Provide continual on-court instruction to their athlete teammates with verbal, visual, and physical cues. These include where to position themselves on the court, how to execute a skill, and overall game tactics

Partner/Coach will wear the opposite color jersey from the athletes.

This will allow the official to know who is who to make the correct calls.





Most Important Rule:

A Unified Partner/Coach may only hit the ball over the net if it has been touched by an athlete first.



Role of the Coach



- Recruit Partners & Identify Athletes
- Organize practices
- Manage SOPA required paperwork
- Teach the athletes the skills
- Tactical understanding of the game
- Teach the partners how to coach the
- Assess the athletes on how they lean cues





Player Development For more information on Unified Sports Player Development contact:

Jennifer Tresp or Michelle Boone

Traditional Volleyball Roster Size

- Minimum 6
- Maximum 10



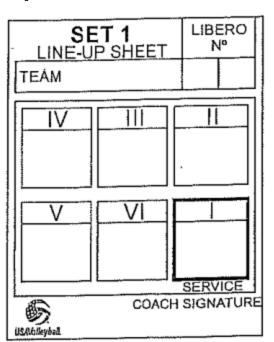






Rotation

- Rotation takes place when a team receiving the ball earns a point.
- The players rotate clockwise and attempts to maintain the serve.
- The receiving team does not rotate until they regain the serve.
- When creating your starting line-up sheet, always prepare two!
- The first is if you are serving
 - Make sure the # if your first server is in box I
- The second is if you are receiving
 - Make sure the # of your first server is in box II



THANK YOU